How to Activate LeaderGuide Pro



Activation Key Best Practice

Have the license key for LeaderGuide Pro on hand. Feel free to copy it to your clipboard.

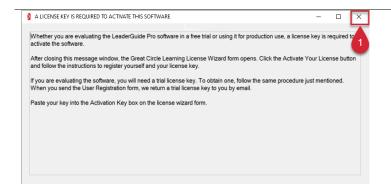




Activate LeaderGuide Pro in Microsoft Word

- Click LeaderGuide Pro on the Word Ribbon
- 2. Click on Act'n DeAct
- Select Activate this software from the dropdown menu





First Time Install Message

 Click X to close and open the Activation Wizard

This message only appears the first time LeaderGuide Pro is activated on a system.



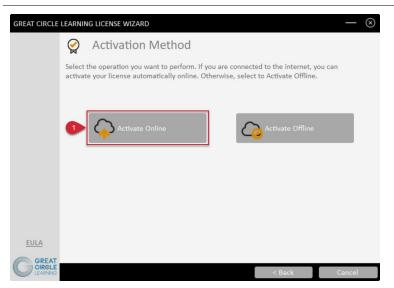


Activation Wizard

Click the Activate your license button

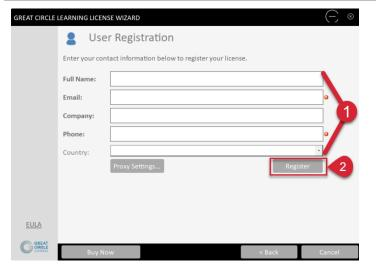
© 2022 Great Circle Learning

How to Activate LeaderGuide Pro



Activation Wizard

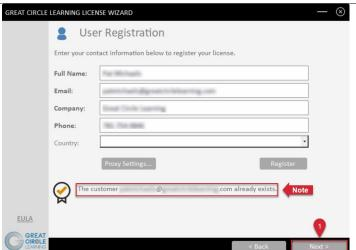
1. Click Activate Online



Complete User Registration

- 1. Fill Out Prompts
- 2. Click Register

Your contact information may already be entered if you have activated LeaderGuide Probefore



User Registration Updates

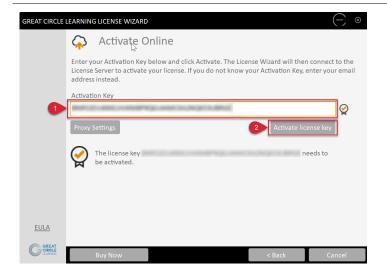
1. Click Next

You may receive a message alerting you that the customer already exists.

Revised 06/14/2022 2

How to Activate LeaderGuide Pro

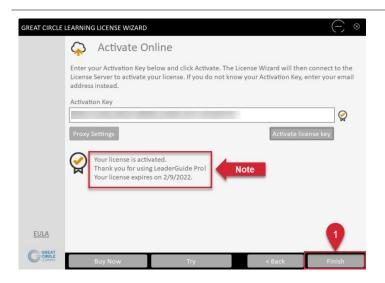




Activation Key Entry

- 1. Paste in Activation Key
- 2. Click Activate License Key

An activation key may already be showing if you have used LeaderGuide Pro previously. If so, please confirm that it is the correct key.



Activation Wizard Updates

1. Click Finish



Contact Great Circle Learning With Any Questions

Phone: (239) 389 - 2000

Email: info@greatcirclelearning.com

© 2022 Great Circle Learning 3