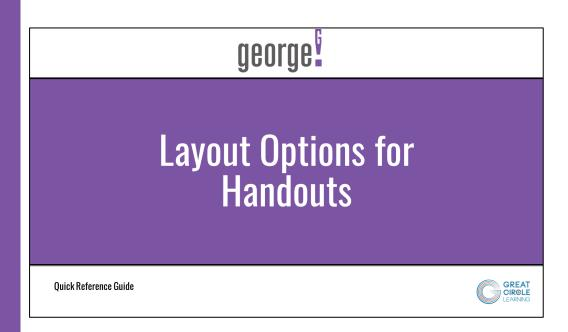
# **Layout Options for Handouts**

Quick Reference Guide





# **Layout Options for Handouts**

Copyright © 2021 Great Circle Learning

Revision Date 10/14/2021

### Acknowledgements

Formatting of this document is by the Microsoft PowerPoint software add-in:



A product of **Great Circle Learning**, Inc.

### **Trademarks & Copyright Acknowledgements**

- PowerPoint® is a registered trademark of Microsoft Corporation
- george!™ is a trademark of Great Circle Learning.

# **Table of Contents**

Layout Options	1
Layout 1	2
Layout 2	3
Layout 3	4
Layout 4	5
Layout 5	6
Layout 6	8
Layout 7	10
Layout 8	11
Layout 9	12
Layout 10	13
Layout 11	14
Layout 12	15
Layout 13	16
Layout 14	17
Layout 15	18
Layout 16	19
Layout 17	20
Layout 18	21
Questions?	22

# **Layout Options**









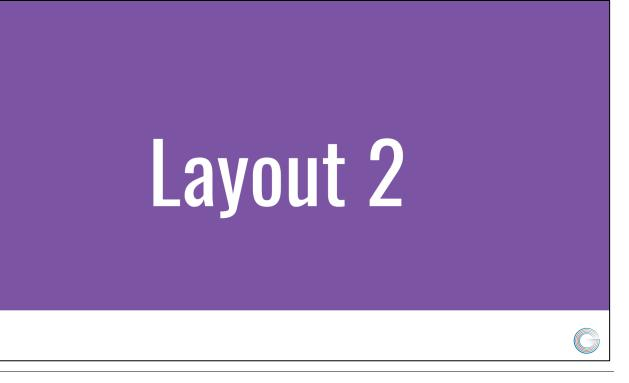
### Layout 1 includes:

- One Slide Block
- One Note Block
- One Writing Block

### If Landscape:

The note & writing block are on the opposite page







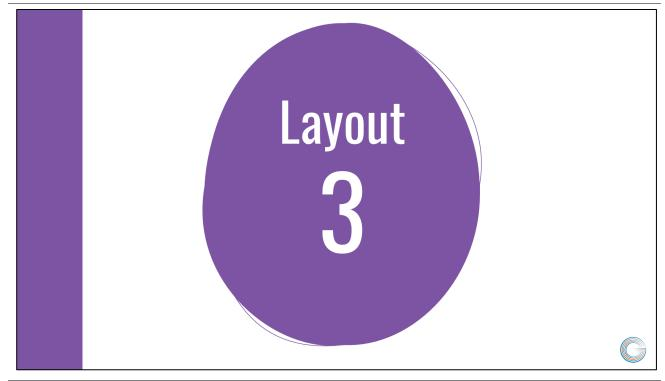
### Layout 2 includes:

- One Slide Block
- One Note Block

### If Landscape:

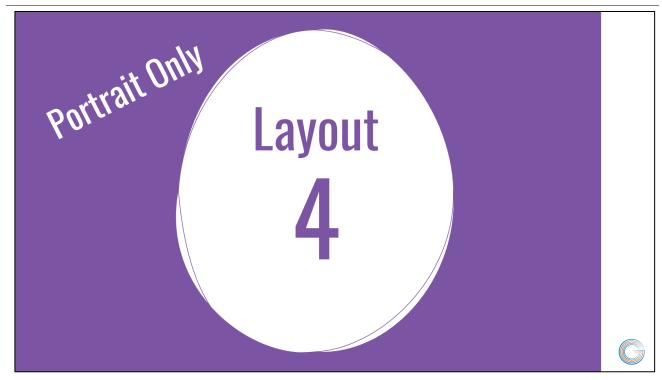
The note block is on the opposite page





<b>=</b> /	



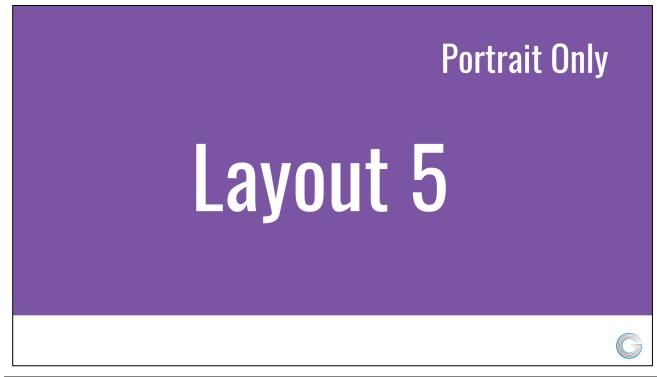




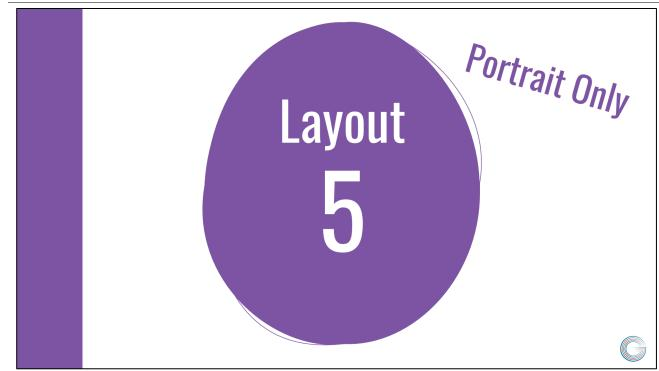
# **Portrait Only**













# Layout 5 includes:

- Two Slides Per Page
- Note Block on the Opposite Page

**Portrait Only** 

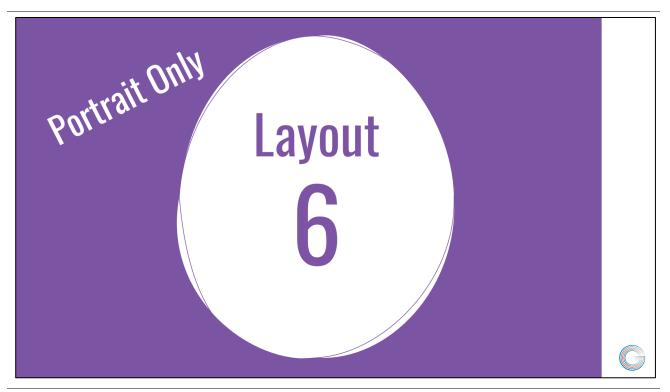


### **Layout 5 includes:**

- Two Slides Per Page
- Note Block on the Opposite Page

**Portrait Only** 







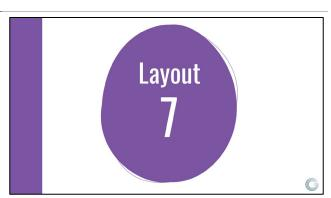
# **Portrait Only**



Layo	ut 6
<b>=</b> /	



# Layout 7





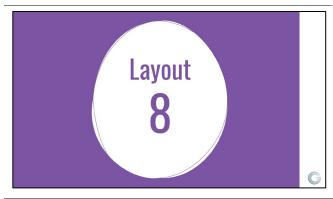
# Layout 7 includes per page:

- Two Slide Blocks
- Two Note Blocks
- Two Writing Blocks

### Layout 7 includes per page:

- Two Slide Blocks
- Two Note Blocks
- Two Writing Blocks





# Layout 8 includes per page:

- Two Slide Blocks
- Two Note Blocks
- Two Writing Blocks





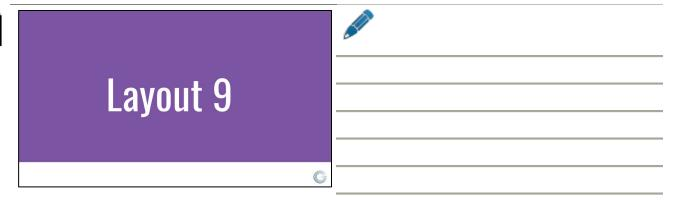


### Layout 8 includes per page:

- Two Slide Blocks
- Two Note Blocks
- Two Writing Blocks





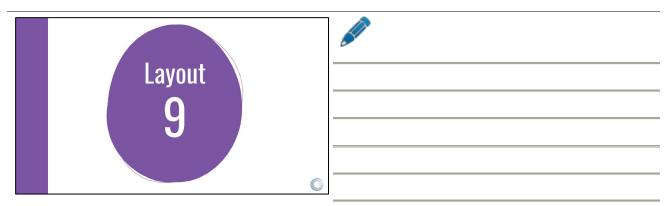




# Layout 9 includes per page:

- Two Slide Blocks
- Two Note Blocks
- Two Writing Blocks







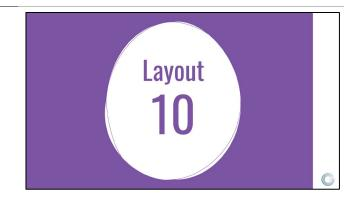
### Layout 9 includes per page:

- Two Slide Blocks
- Two Note Blocks
- Two Writing Blocks



# Layout 10 includes per page:

- Two Slide Blocks
- Two Note Blocks
- Two Writing Blocks

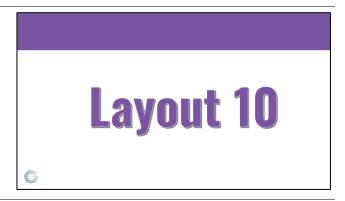






### Layout 10 includes per page:

- Two Slide Blocks
- Two Note Blocks
- Two Writing Blocks









# Layout 11

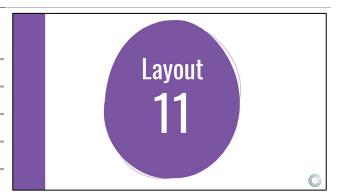


# Layout 11 includes per page:

- Two Slide Blocks
- Two Note Blocks
- Two Writing Blocks





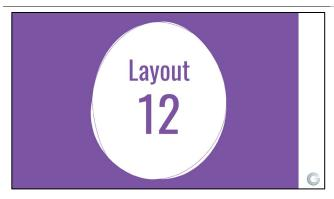




### **Layout 11 includes per page:**

- Two Slide Blocks
- Two Note Blocks
- Two Writing Blocks





# Layout 12 includes per page:

- Three Slide Blocks
- Three Note Blocks
- One Writing Block





### Layout 12 includes per page:

- Three Slide Blocks
- Three Note Blocks
- One Writing Block



Layout 12

# Layout 12 includes per page:

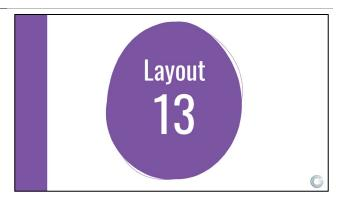
- Three Slide Blocks
- Three Note Blocks
- One Writing Block





### Layout 13 includes per page:

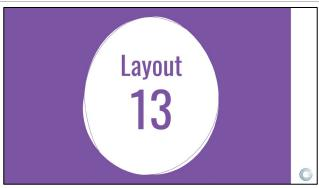
- Three Slide Blocks
- Three Note Blocks
- One Writing Block





### Layout 13 includes per page:

- Three Slide Blocks
- Three Note Blocks
- One Writing Block





### Layout 13 includes per page:

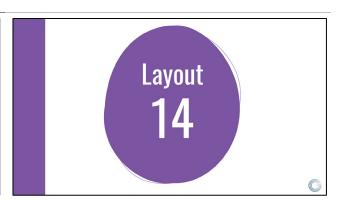
- Three Slide Blocks
- Three Note Blocks
- One Writing Block



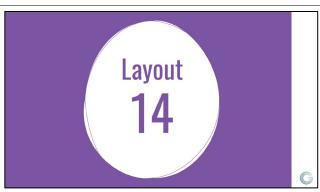
<b>#</b> /



Layout 14



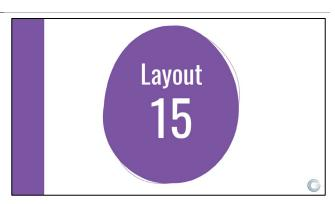








# Layout 15





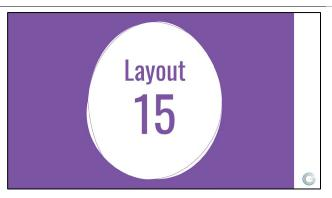
### Layout 15 includes per page:

- Four Slide Blocks
- Four Note Blocks

### Layout 15 includes per page:

- Four Slide Blocks
- Four Note Blocks









### Layout 15 includes per page:

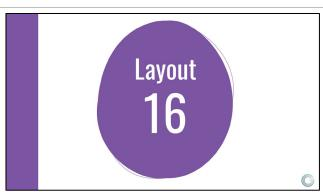
- Four Slide Blocks
- Four Note Blocks

### Layout 15 includes per page:

- Four Slide Blocks
- Four Note Blocks





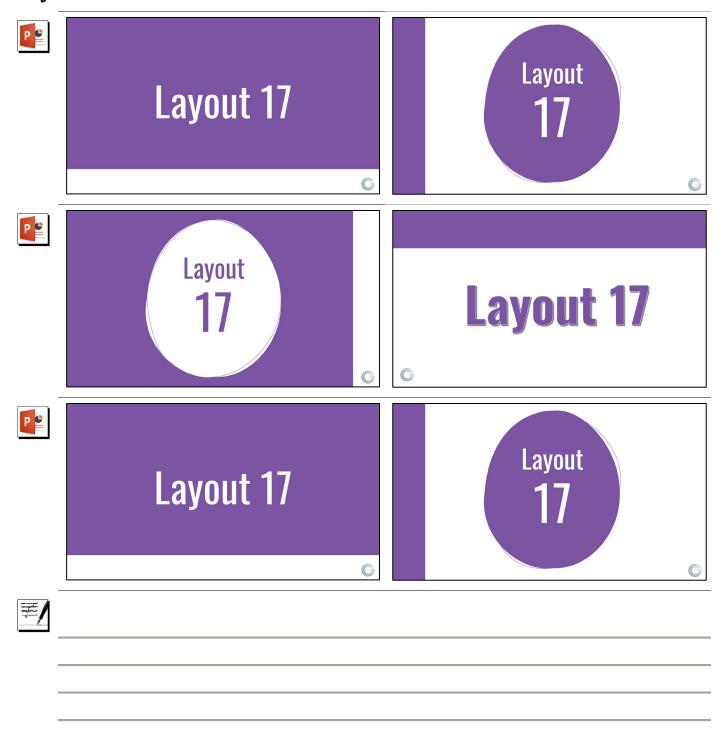


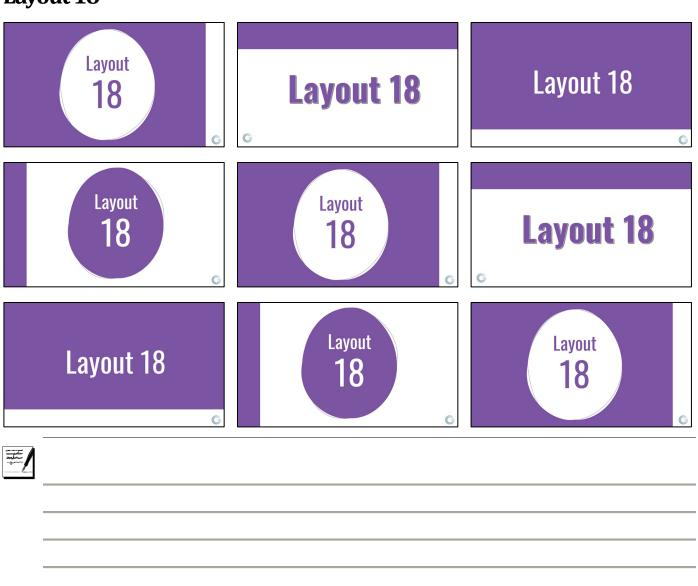












# **Questions?**







### **Email:**

info@greatcirclelearning.com

Phone:

239-389-2000

**Help Website:** 

https://www.greatcirclelearning.com/help-george

